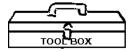
INSTALLATION AND OWNERS MANUAL Z2225 Replacement Windscreen for K1200R

Dark Tint Quantum® Hardcoated Polycarbonate

Attention



Special notes and cautionary measures which can prevent damage to the accessory or motorcvcle.



TOOLS REQUIRED: Allen Wrench, 3mm

Techn

Box End Wrench, 10mm

PARTS LIST

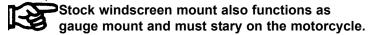
Index	Description		Qty.
1	Windscreen, Quantum Ha	rdcoated Polycarbonate	1
Kit-Z2225			
2	Bracket, Left	37-378302-000	1
3	Bracket, Right	37-378303-000	1
Bag #780			
4	Back Plate	37-378304-000	2
5	Button Screw M5 x 20	51-516220-000	4
6	Button Screw M6 x 20	51-516323-000	4
7	Nut, M5	42-423050-000	4
8	Wellnut, M6	42-472001-000	4
9	Gasket, Windshield	75-762420-000	2
10	Gasket, Bracket, Outer	75-762421-000	2
11	Gasket, Bracket, Inner	75-762422-000	2

INSTALLATION



Right and left side of motorcycle is determined while sitting on the bike.

1. Remove the stock windscreen from the OEM mount. Keep mount bracket in place.



2. Install the right side bracket to motorcycle as shown in figure 1. (3mm Allen Wrench, 10mm Box End Wrench)

3. Repeat on left side of motorcycle.

13110

4. Install Windshield to Brackets as shown in figure 2. (3mm Allen Wrench)

5. Tighten the screws firmly.

Note:

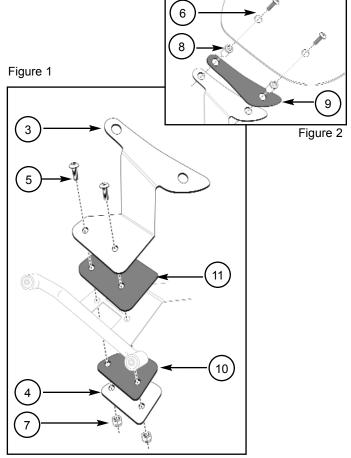


Tips for facilitation of operation, control and adjustment, as well as maintenance work.

MAINTENANCE

Cleaning: Wash with a clean soft cloth, plenty of warm water and, if necessary, a non-abrasive soap such as dishwashing liquid. Flannel or soft chamois make good cleaning cloths.

Paint, glue residue removal: Moisten cotton with a small amount of Naphtha or Turpentine followed by a wash as above. Do not clean polycarbonate in hot sun or high temperatures. Do not clean the screen with glass cleaners. Do not use rain protective products on the screen. The solvent action of the alcohol in these products will destroy the screen. Do not allow brake fluid, alcohol, or strong solvents to contact the screen.



-1709 ZTechnik PO Box Maywood, IL 60153-0158 USA 708-343-0400 / Fax: 708-343-0625 / www.Z Technik.com / e mail: info@Z Technik.com ©2006 National Cycle, Inc. Page 1 of 1

10-119740-000 04/06